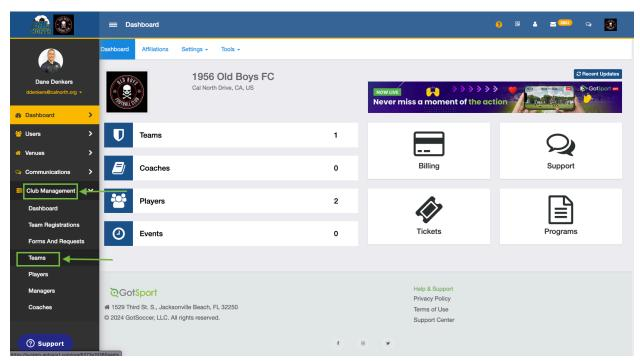
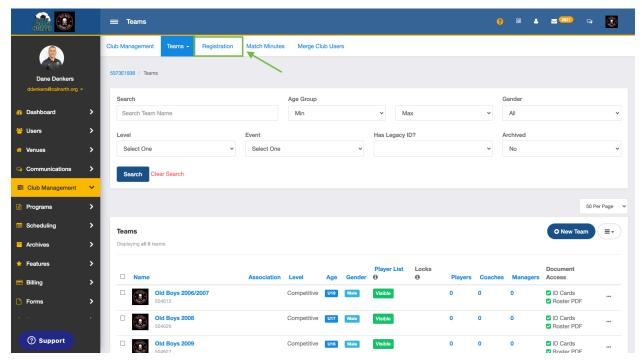
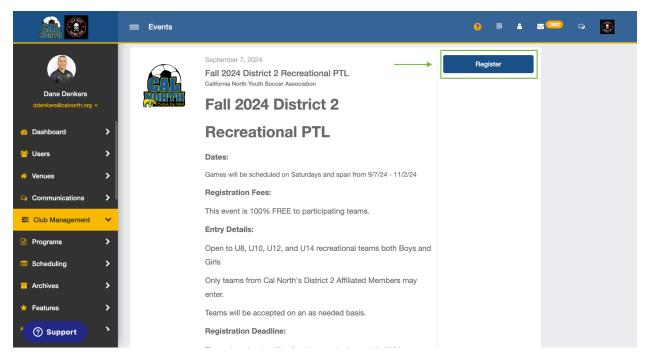
Step by Step Guide: Registering Your Teams for District 2 PTL in GotSport



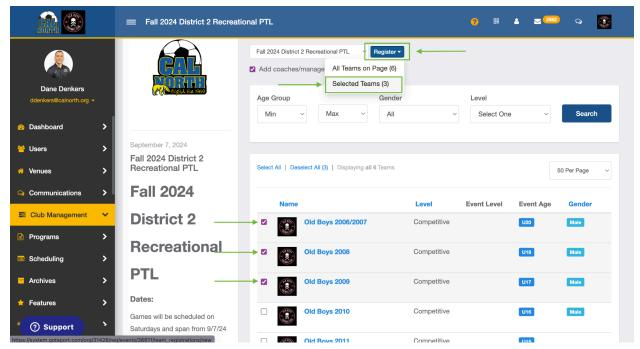
Step 1: From your dashboard, navigate to "Club Management" > "Teams"



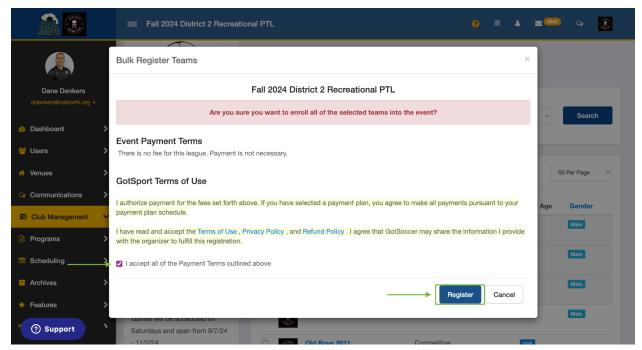
Step 2: Navigate to the "Registration" tab at the top of the screen



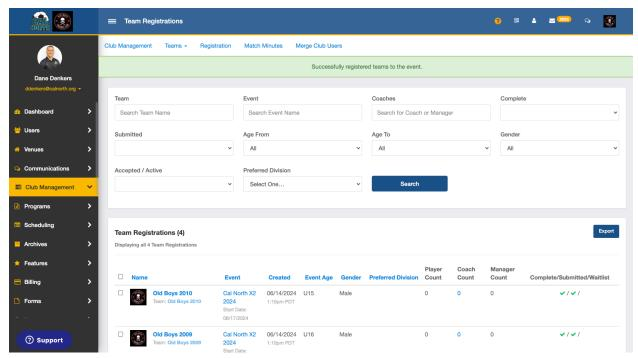
Step 3: Locate the "Fall 2024 District 2 Recreational PTL" event and click "Register"



Step 4: Select the teams you want to register to the event then click "**Register**" at the top of the screen. Then click "**Selected Teams**"



Step 5: A pop-up screen will appear with Event Payment Terms. This event is 100% FREE. Check the box to accept the payment terms and then click "**Register**"



Step 6: You will see a green message at the top of the screen appear confirming you have successfully registered the teams to the X2 event